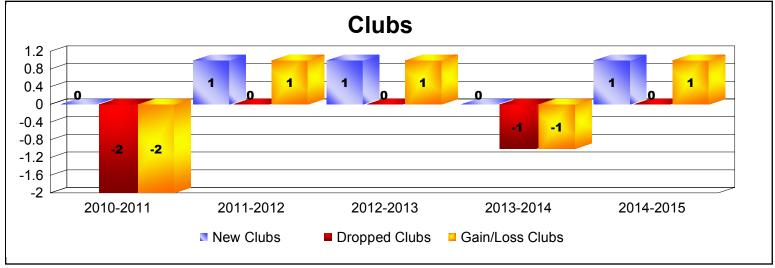
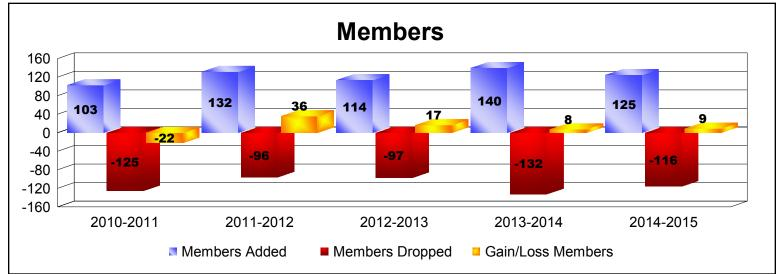
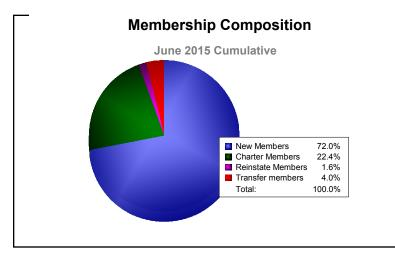
District 105 C

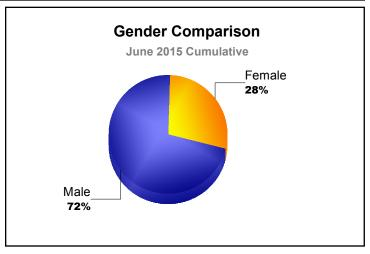
As of June 2015 Cumulative

Year	New Clubs	Dropped Clubs	Gain/ Loss Clubs	New Members	Charter Members	Reinstate Members	Transfer Members	Total Member Added	Total Members Dropped	Gain/ Loss Members
2010-2011	0	-2	-2	82	0	3	18	103	-125	-22
2011-2012	1	0	1	98	23	7	4	132	-96	36
2012-2013	1	0	1	69	33	3	9	114	-97	17
2013-2014	0	-1	-1	118	6	2	14	140	-132	8
2014-2015	1	0	1	90	28	2	5	125	-116	9
Average	1	-1	0	91	18	3	10	123	-113	10









MBR0065 Page 1 of 1 7/23/2015 9:12:52AM